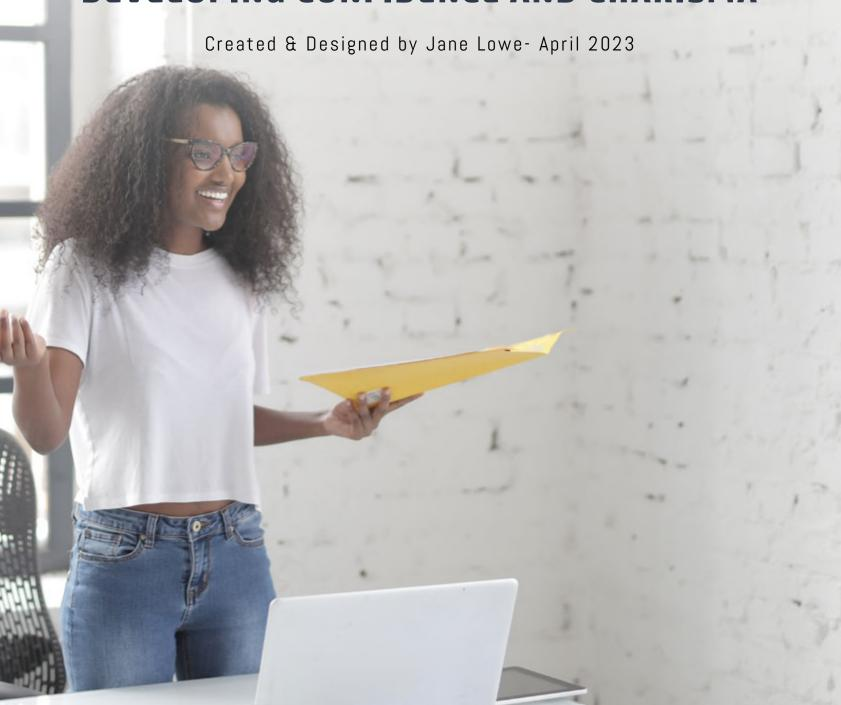


STORY BOARD

MASTERING THE ART OF PRESENTATION DEVELOPING CONFIDENCE AND CHARISMA






MEET OUR TEAM



JANE LOWE
Instructional
Designer (Project
lead)



JOHN KOWALSKI Authoring Tool Expert



FRANK
SIMMONS
Subject Matter
Expert



SAM DAVIS
Content Designer



Sarah
Williams
Content Developer

STORYBOARD (SPECIFICATIONS)

PROJECT NAME Mastering the Art of Presentation: Developing Confidence and

Charisma

AUTHORING TOOL www.hicreo.ai

TARGET DEVICE Desktop or Notebook

FONT Barlow

Font Size

Title: 20Sub-title: 15Body: 12

SCORM VERSION 2014, 2nd ed.

AICC NA

SECTION 508 No

BOOKMARK Yes

PUBLISH AS Standalone, LMS

IMI LEVEL IMI LEVEL 1

ASSESSMENT

Others

STORYBOARD (VERSION CONTROL)

ver 1.0	4/1/23	Jane Lowe	Document created.
ver 1.1	4/4/23	Jane Lowe	Per client request, course font changed from Arial to Railway.
ver 1	-/-/	-	-
ver 1	-/-/	-	_
ver 1	-/-/	-	-
ver 1	-/-/	-	-
ver1	-/-/	-	-
ver 1	-/-/	-	-
ver1	-/-/	-	-
ver1	-/-/	-	-
ver 1	-/-/	-	-

Mastring the Art of Presentation: Developing Confidence and	Charisma	
Home	SLIDE #:	1

(Note)

- Course title
- START button

(On-Screen)



Audio	Narration Script
Home_01	Welcome to "Mastering the Art of Presentation: Developing Confidence and Charisma." This eLearning course is designed to help you develop the skills and confidence you need to deliver effective presentations that engage your audience and achieve your goals.
Home_02	Whether you are new to presentations or an experienced speaker, this course will provide you with practical tips, techniques, and tools to help you plan, prepare, and deliver presentations that make an impact.
Home_03	In this course, you will learn how to: • Understand the basics of presentation • Plan and prepare a presentation that meets your goals • Deliver a presentation with confidence and charisma • Enhance your presentation skills through effective Storytelling, humor, and audience engagement
Home_04	By the end of this course, you will have the skills and confidence you need to deliver presentations that get results. So, let's get started! Click on the "START" button to begin.

Lesson 1: Introduction		
Overview	SLIDE #:	2

(Note)

• Text on screen: Whether new to presentations or an experienced speaker, "Mastering the Art of Presentation: Developing Confidence and Charisma" is the ideal eLearning course for anyone looking to improve their presentation skills and make a lasting impression.

(On-Screen)



Audio	Narration Script
L1-01	Presentation skills are essential for success in both personal and professional life. Effective presentation skills can make a big difference, whether you are delivering a sales pitch, giving a presentation at work, or speaking in front of a large audience.
L1-02	"Mastering the Art of Presentation: Developing Confidence and Charisma" is an eLearning course designed to help you develop the skills and confidence you need to deliver effective presentations. The course covers the basics of presentation, including types of presentations, planning and preparation, and delivering the presentation.
L1-03	In addition to covering the basics, the course also focuses on enhancing your presentation skills through effective Storytelling, humor, and audience engagement. The course concludes with a review of key learning points, final thoughts, and assessment opportunities to reinforce the learning.
L1-04	 Upon completion of this course, learners will be able to: Understand the basics of presentation, including types of presentations and the importance of effective presentation skills. Plan and prepare a presentation that meets their goals and effectively communicates their message to their audience. Deliver a presentation with confidence and charisma, using effective body language, non-verbal communication, voice projection, and pace. Enhance their presentation skills through effective Storytelling, humor, and audience engagement. Evaluate their presentation skills and identify areas for improvement.

Lesson 2: Understanding the Basics of Presentation			
	Definition of Presentation	SLIDE #:	3
	(Note)		
	(On-Screen)		
	Figure 14 (and the state of the		
Audio	Narration Script		
-	-		
-	-		
-	-		
-	-		
-	-		

	Lesson 2: Understanding the Basics of Presentation		
	Importance of Presentation Skills	SLIDE #:	4
	(Note)		
	-		
	(On-Screen)		
	Designed Control Edge		
	The plan transport		
Audio	Narration Script		
-	_		
-	_		
-	_		
-	-		
-	_		

	Lesson 2: Understanding the Basics of Presentation		
	Types of Presentations	SLIDE #:	5
	(Note)		
	(On-Screen)		
	S. Jane, Holyson, Date of the Control of the Contro		
Audio	Narration Script		
-	-		
-	-		
-	-		
-	-		
-	-		

Lesson 3: Planning and preparation				
	Understanding Your Audience	SLIDE #:	6	
	(Note)			
	(On-Screen)			
Audio	Narration Script			
-	-			
-	-			
-	-			
-	-			
-	-			

Def	ining the Purpose and Goals of the Presentation	SLIDE #:	7
	(Note)		
	_		
	(On-Screen)		
Audio	Narration Script		
-	-		
-	-		
-	-		
-	-		
-	-		

Lesson 3: Planning and preparation

Lesson 3: Planning and preparation			
	Creating a Presentation Outline	SLIDE #:	8
	(Note)		
	(On-Screen)		
Audio	Narration Script		
-	-		
-	-		
-	-		
-	-		
-	-		

	Lesson 3: Planning and preparation		
	Cathering and Organizing Content	SLIDE #:	9
	(Note)		
	(On-Screen)		
Audio	Narration Script		
-	-		
-	-		
-	-		
-	-		
-	-		

	Lesson 4: Delivering the Presentation		
	Confidence-Building Techniques	SLIDE #: 10	כ
	(Note)		
	(On-Screen)		
Audio	Narration Script		
-	-		
-	-		
-	-		
-	-		
-	-		

	Lesson 4: Delivering the Presentation		
В	ody Language and Non-Verbal Communication	SLIDE #:	11
	(Note)		
	(On-Screen)		
Audio	Narration Script		
-	-		
-	-		
-	-		
-	-		
-	-		

	Lesson 4: Delivering the Presentation	
	Voice Projection and Pace	SLIDE #: 12
	(Note)	
	(On-Screen)	
Audio	Narration Script	
-	-	
-	-	
-	-	
-	-	
-	-	

	Lesson 5: Enhancing Presentation Effectiveness		
	Storytelling and Humor	SLIDE #:	13
	(Note)		
	(On-Screen) ANE feeter		
Audio	Narration Script		
-	-		
-	-		
-	-		
-	-		
-	-		

	Lesson 5: Enhancing Presentation Effectiveness		
	Engaging the Audience	SLIDE #:	14
	(Note)		
	(On-Screen)		
	TEF		
Audio	Narration Script		
-	-		
-	-		
-	-		
-	-		
-	-		

	Handling Nerves and Distractions	SLIDE #:	15
	(Note)		
	-		
	(On-Screen)		
	TEF API API API API API API API AP		
Audio	Narration Script		
-	-		
-	-		
-	-		
-	-		
-	-		

Lesson 5: Enhancing Presentation Effectiveness

	Handling Questions and Objections	SLIDE #:	16
	(Note)		
	(On-Screen)		
	TER API		
Audio	Narration Script		
-	-		
-	-		
-	-		
-	-		
-	-		

Lesson 5: Enhancing Presentation Effectiveness

Summary

SLIDE #: 17

(Note)

• Upon successfully passing the quiz, a certificate of completion will be made available.

(On-Screen)



Audio	Narration Script
Sum_01	Congratulations on completing "Mastering the Art of Presentation: Developing Confidence and Charisma!" We hope you have gained valuable insights, skills, and confidence to help you deliver effective presentations that impact you.
Sum_02	Throughout the course, we have covered the basics of presentation, including types of presentations, planning and preparation, delivering the presentation, and enhancing your skills through effective Storytelling, humor, and audience engagement.
Sum_03	We hope you have found the course informative and engaging and are now equipped with the knowledge and skills you need to deliver presentations that achieve your goals.
Sum_04	As you continue developing your presentation skills, keep practicing and seeking opportunities to apply what you have learned. We wish you all the best in your presentation journey and look forward to hearing about your successes.
Sum_05	Click NEXT to take the end of course quiz.

QUIZ INSTRUCTIONS

Questions: 5 | Passing Score: 80% / 100%

Read each question carefully and choose the best answer for each one.

START

1. Which of the following is NOT a key element of a successful presentation?

Instructio	ons: Choose the correct answer and submit your answer by clicking "Submit".
(a.	Persuasiveness
b .	Technical jargon
Oc.	Connection with the audience
O d.	Confidence
	Submit
oack 🗹	
Co	That's correct. Technical jargon is not a key element of a successful presentation. Instead, a successful presentation should be persuasive, seek to connect with the audience, and delivered with confidence.
Try A	gain That's incorrect. Please try again.
Inco	That's incorrect.

Randomize Answer Order

Attempt 🔽

Unlimited >

Feed

Additional Setting

Multiple Response

2. What is the recommended number of slides for a 10-minute presentation?

Instructio	ons: Choose the correct answer and submit your answer by clicking "Submit".
(a.	20 slides
O b.	15 slides
c .	10 slides
O d.	5 slides
	Submit
Feedback 🗹	
Col	That's correct. The recommended number of slides for a 10-minute presentation is typically around 10 slides. This ensures that you have enough time to deliver your message without overwhelming the audience with too much information.
Try A	gain That's incorrect. Please try again.
Inco	That's incorrect.
Additional Setti	ησ

Randomize Answer Order

Attempt 🔽

Unlimited 🗸

Multiple Response

3. When it comes to body language during a presentation, what should your posture be like?

Instructions: Choose the correct answer and submit your answer by clicking "Submit". Relaxed and slouched Upright and tense Relaxed and upright Slouched and tense Submit Feedback 🗹 That's correct. During a presentation, it's important to maintain good posture to project confidence and engage Correct the audience. A relaxed and upright posture is recommended. That's incorrect. Please try again. Try Again That's incorrect. Incorrect

Randomize Answer Order

Attempt <


Unlimited

Additional Setting

Multiple Response

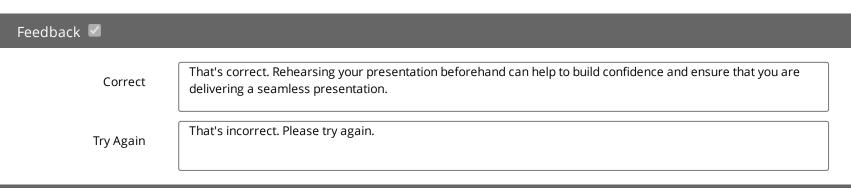
4. A great way to build confidence before a presentation is to rehearse your content beforehand.

Instructions: True or False. Choose the correct answer and submit your answer by clicking "Submit".



False

Submit

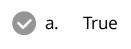


Additional Setting



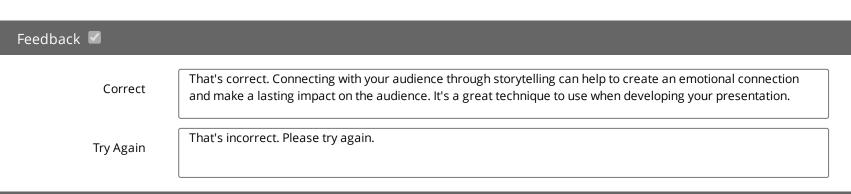
5. Connecting with your audience through storytelling can help to make a memorable impact.

Instructions: True or False. Choose the correct answer and submit your answer by clicking "Submit".



) b. False

Submit



Additional Setting



Quiz Result

You scored

80% / 100%

Congratulations, you passed.

Try Again

Review

Finish



CERTIFICATE OF COMPLETION



This is to certify that



YOUR NAME

HAS COMPLETED THE COURSE

MASTERING THE ART OF PRESENTATION

DEVELOPING CONFIDENCE AND CHARISMA



05-03-2023

ДΔТΙ

hiCreo Learning Center

THE COMPANY NAME

SIGNATURE